aFe Control Front Tow Hook BMW F2X, F3X, F8X Series

Product Number:

450-502001-B (Black) · 450-502001-L (Blue) · 450-502001-R (Red) · 450-502001-G (Grey)

Install Time:

15 Min.



Recommended Tools:

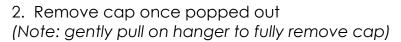
- Sockets: 15mm, 1 inch
- Socket Wrench
- Small Extension


Caution

aFe Control's tow hook is intended for temporary straight line pull force. Applying force at an angle may lead to damage to vehicle or tow hook failure.

Front Installation

1. Push on arrow to pop out cap.





- 3. If there is any debris in the vehicle inner threads, blow out with compressed air. Thread in the 4.2" stem with 1-inch socket and fully tighten. (Note: Stem threads are precoated with Vibratite Thread Locker)







232 Granite St. Corona, CA 92879 · aFepower.com


HIMMIC AFECONTROL

4. Attach the hook to the stem using the included M12 bolt with a 15mm socket and firmly tighten it.





5. You are finished with the front tow hook.



HWHC AFECONTROL

232 Granite St. Corona, CA 92879 aFepower.com

450-502001-X 4/6/21

232 Granite St. Corona, CA 92879 · aFepower.com